

## Reflective GaAs SP4T Switch DC - 4 GHz

### Features

- Low Insertion Loss: 0.7 dB Typical
- Fast Switching Speed: 4 nS Typical
- Ultra Low DC Power Consumption
- Small Package Size: 0.250" Square

### Description

M/A-COM's SW-243 GaAs MMIC SP4T switch is packaged in a CR-4 surface mount ceramic style package. The SW-243 is a reflective switch, optimized for low insertion loss. The CR-4 package is hermetically sealed, making these switches ideal for space, military radios, or other environmentally harsh applications.

Typical applications include synthesizer switching, switch matrices and filter banks in systems such as military radios, and space equipment.

The SW-243 is fabricated as a monolithic GaAs MMIC using a 1.0 micron MESFET process.

## **Ordering Information**

Part Number	Package				
SW-243	Ceramic (CR-4)				

## Absolute Maximum Ratings <sup>1,2</sup>

Parameter	Absolute Maximum				
Input Power 0.05 GHz 0.5 - 4.0 GHz	+26 dBm +33 dBm				
Control Voltage	-8.5 V <u>&lt;</u> Vc <u>&lt;</u> +5 V				
Operating Temperature	-55°C to +125°C				
Storage Temperature	-65°C to +150°C				

1. Exceeding any one or combination of these limits may cause permanent damage to this device.

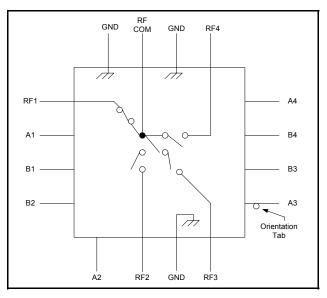
 M/A-COM does not recommend sustained operation near these survivability limits.

M/A-COM Inc. and its affiliates reserve the right to make changes to the

no warranty, representation or guarantee regarding the suitability of its

product(s) or information contained herein without notice. M/A-COM makes

products for any particular purpose, nor does M/A-COM assume any liability whatsoever arising out of the use or application of any product(s) or



# Pin Configuration<sup>3</sup>

Pin No.	Function	Pin No.	Function	
1	RF Port 1	9	Control A3	
2	Control A1	10	Control B3	
3	Control B1	11	Control B4	
4	Control B2	12	Control A4	
5	Control A2	13	RF Port 4	
6	RF Port 2	14	Ground	
7	Ground	15	RF Common	
8	RF Port 3	16	Ground	

3. Bottom of case is RF ground.

- North America Tel: 800.366.2266 / Fax: 978.366.2266
  - Europe Tel: 44.1908.574.200 / Fax: 44.1908.574.300
  - Asia/Pacific Tel: 81.44.844.8296 / Fax: 81.44.844.8298

Visit www.macom.com for additional data sheets and product information.

information.







# Reflective GaAs SP4T Switch DC - 4 GHz

SW-243 V3

## Electrical Specifications: $T_A = -55$ to $+85^{\circ}$ C, Vc = 0 V / -5 V, Z<sub>0</sub> = 50 $\Omega^{4,5}$

Parameter	Test Conditions	Units	Min.	Тур.	Max.
Insertion Loss	DC - 0.5 GHz DC - 1 GHz DC - 2 GHz DC - 4 GHz	dB dB dB dB			0.8 0.9 1.0 1.3
Isolation	DC - 0.5 GHz DC - 1 GHz DC - 2 GHz DC - 4 GHz	dB dB dB dB	35 30 25 20		
VSWR	DC - 0.5 GHz DC - 1 GHz DC - 2 GHz DC - 4 GHz	Ratio Ratio Ratio Ratio		 	1.25:1 1.25:1 1.5:1 1.9:1
Trise, Tfall <sup>5</sup>	10% to 90% RF, 90% to 10% RF	nS	—	2	_
Ton, Toff <sup>5</sup>	50% control to 90% RF, 50% control to 10% RF	nS	_	4	_
Transients <sup>5</sup>	In-Band	mV	—	25	—
Input P1dB	0.5 - 4 GHz, 0 / -5 VDC 0.05 GHz, 0 / -5 VDC 0.5 - 4 GHz, 0 / -8 VDC 0.05 GHz, 0 / -8 VDC	dBm dBm dBm dBm		26 20 32 23	
IP2	For two-tone input power up to +13 dBm 0.5 - 4 GHz 0.05 GHz	dBm dBm		68 55	_
IP3	For two-tone input power up to +13 dBm 0.5 - 4 GHz 0.05 GHz	dBm dBm			
Control Current	Vc   = 0 to 0.2 V   Vc   = 5 V   Vc   = 8 V	μΑ μΑ μΑ		 10 	5  100

4. See MIL-STD-883 for environmental screening options.

5. Faster switching speed can be achieved with enhanced driver waveform.

#### **Handling Procedures**

Please observe the following precautions to avoid damage:

#### **Static Sensitivity**

2

Gallium Arsenide Integrated Circuits are sensitive to electrostatic discharge (ESD) and can be damaged by static electricity. Proper ESD control techniques should be used when handling these devices.

## Truth Table<sup>6,7</sup>

Control Input						Condition of Switch, RF Common to each RF Port					
A1	B1	A2	B2	<b>A</b> 3	В3	<b>A</b> 4	<b>B</b> 4	RF1	RF2	RF3	RF4
1	0	0	1	0	1	0	1	On	Off	Off	Off
0	1	1	0	0	1	0	1	Off	On	Off	Off
0	1	0	1	1	0	0	1	Off	Off	On	Off
0	1	0	1	0	1	1	0	Off	Off	Off	On

6. 0 = 0 V to -0.2 V, 1 = -5 V to -8 V

7. When an RF output port is "off" it is shorted to ground through an "on" shunt MESFET.

• North America Tel: 800.366.2266 / Fax: 978.366.2266

• Europe Tel: 44.1908.574.200 / Fax: 44.1908.574.300

• Asia/Pacific Tel: 81.44.844.8296 / Fax: 81.44.844.8298

product(s) or information contained herein without notice. M/A-COM makes no warranty, representation or guarantee regarding the suitability of its products for any particular purpose, nor does M/A-COM assume any liability whatsoever arising out of the use or application of any product(s) or information.

M/A-COM Inc. and its affiliates reserve the right to make changes to the

Visit www.macom.com for additional data sheets and product information.

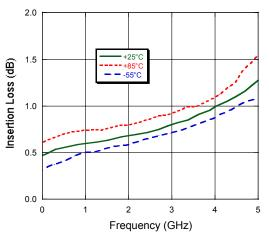


# Reflective GaAs SP4T Switch DC - 4 GHz



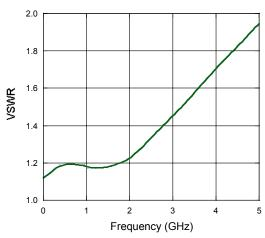
## **Typical Performance Curves**

#### Insertion Loss





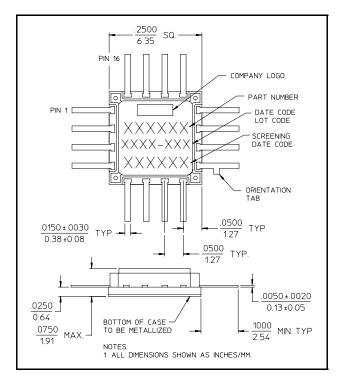
3



70 60 50 Isolation (dB) 40 30 20 10 0 0 1 2 3 4 5 Frequency (GHz)

CR-4

Isolation



- M/A-COM Inc. and its affiliates reserve the right to make changes to the product(s) or information contained herein without notice. M/A-COM makes no warranty, representation or guarantee regarding the suitability of its products for any particular purpose, nor does M/A-COM assume any liability whatsoever arising out of the use or application of any product(s) or information.
- North America Tel: 800.366.2266 / Fax: 978.366.2266
- Europe Tel: 44.1908.574.200 / Fax: 44.1908.574.300
- Asia/Pacific Tel: 81.44.844.8296 / Fax: 81.44.844.8298

Visit www.macom.com for additional data sheets and product information.